COMPASS

June 2023

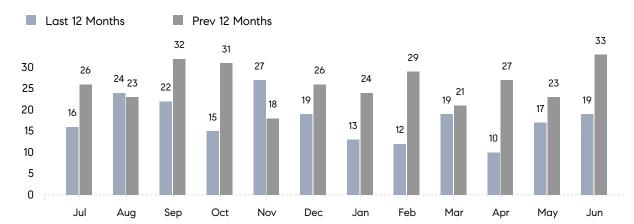
Mastic Beach Market Insights

Mastic Beach

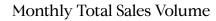
SUFFOLK, JUNE 2023

Property Statistics

	Jun 2023	Jun 2022	% Change
# OF SINGLE-FAMILY SALES	19	33	-42.4%
SINGLE-FAMILY AVG. PRICE	\$378,506	\$350,955	7.9%
# OF CONDO/CO-OP SALES	0	0	0.0%
CONDO/CO-OP AVG. PRICE	-	-	-
SALES VOLUME	\$7,191,614	\$11,581,503	-37.9%
AVERAGE DOM	90	56	60.7%

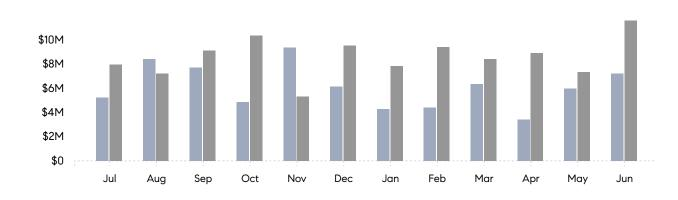


Monthly Sales



Prev 12 Months

Last 12 Months



Compass Long Island Monthly Market Insights

COMPASS

 \sim \sim \sim \sim \sim / / / / / / / / / / / / //// | | | | | / ------

Compass makes no representations or warranties, express or implied, with respect to future market conditions or prices of residential product at the time the subject property or any competitive property is complete and ready for occupancy or with respect to any report, study, finding, recommendation or other information provided by Compass herein. Moreover, no warranty, express or implied, is made or should be assumed regarding the accuracy, adequacy, completeness, legality, reliability, merchantability or fitness for a particular purpose of any information, in part or whole, contained herein. All material is presented with the understanding that Compass shall not be deemed to provide legal, accounting or other professional services. This is not intended to solicit the purchase or sale of any property. Any and all such warranties are hereby expressly disclaimed. Equal Housing Opportunity.

© Compass. All Rights Reserved. This information may not be copied, used or distributed without Compass' consent.